GRAND HARBOR® collection



America's Favorite Garage Doors®







for LESS

The Grand Harbor® Collection

Enhance the classic details of your home without breaking your budget.

When budget is the deciding factor, this low-maintenance, insulation-optional steel frame carriage house style garage door combines clean lines and classic charm to provide a popular style at a great value.

Accented with decorative black wrought iron hardware, these doors have the appearance of a swing-out door, but offer the convenience of modern overhead operation.



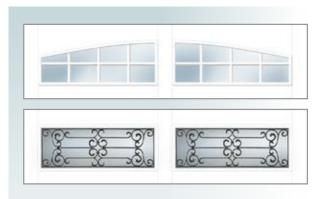
Solid Top Sections

Solid top sections in rectangular, square and arch designs provide more design options to complement new home styles.



Faux Top Sections

Faux top sections create the illusion of a window by using a solid dark gray steel background with arch, square and rectangular grille overlays. Provides added security while creating the appearance of a real window.



Glazed Top Sections

Glazed top sections in clear or obscure glass and snap-in grilles create square and rectangular designs. Wrought iron windows feature a black iron-look design on a "seeded" look acrylic that provides an Old World European style to complement light fixtures, entry doors and other decorative features.

Glazed top sections (windows) NOT available in 15'0" and 15'6" width doors.


Note: All glazed top sections available up to WINDCODE® W1. Short glazed top sections, SQ22, Plain Short and Wrought Iron Short (WIS) available up to WINDCODE® W6.

Additional charges for optional glass apply.

Contact your local dealer for door width restrictions.


Acrylic windows require special cleaning. Never use products that contain ammonia or petroleum products to clean acrylic. Please visit clopaydoor.com/acrylic for complete details.

Door Designs

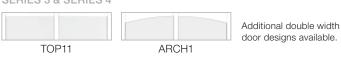


Top/Window Sections

SERIES 1 & SERIES 2



SERIES 3 & SERIES 4



Durable Construction



- 24 gauge 2" steel frame construction with 1/2" composite overlay for long-lasting performance and durability.
- Optional 1-5/8" vinyl-backed insulation improves energy efficiency, 6.3 R-value.
- Galvanized torsion springs are attractive and longer lasting.
- Nylon rollers are durable and quiet.
- Rust-resistant, aluminum bottom weatherseal retainer and vinyl astragal help seal out the elements.

Beauty and Design

- Four design series, eight models.
- Glazed top sections in clear or obscure glass and snap-in grilles create square and rectangular designs. Optional faux windows and wrought iron windows.
- Decorative black powder coated spade design lift handles and step plate provide the finishing touch. Optional outside keyed lock and strap hinges maintain the authentic carriage house style designs.
- UV-protected standard white composite square-edged overlay with smooth finish.

Size Availability

	Series 1	Series 2	Series 3	Series 4
Door Height	Models	Models	Models	Model
	GH11, GH12, GH13	GH21, GH22	GH31, GH36	GH41
6'6" to 8'0"				
8'6" to 12'0"				
Door heights available in 6" increments.				

Door Width (All Models) 8'0", 9'0", 15'0"*, 15'6"*, 16'0" *Glazed top sections (windows) NOT available in 15'0" and 15'6" width doors.



For more detailed product specification information or availability of our Grand Harbor® Collection Garage Doors, please contact your Clopay Dealer. To locate a dealer to help you select the right door for your home, just go to www.clopaydoor.com/dealer or call 1-800-2CLOPAY (225-6729).

Follow us on **f D Y P E In In O**

Colors



 Four hot-dipped galvanized woodgrain textured steel base door colors: Standard White, Almond, Desert Tan and Sandtone. Overlay available in Standard White only.

Can be painted using a high-quality exterior latex paint. Base door and overlays can be painted dark colors with a Light Reflective Value (LRV) of 8 or higher. Contact paint manufacturer for LRV reading.

Decorative Hardware











A FOCUS ON



Clopay is committed to designing, manufacturing and distributing garage doors that enhance the beauty, safety and value of your home while minimizing the impact on the environment.

Steel doors and hardware are impervious to moisture and will not rot, warp or crack, and the steel used in Clopay's doors is made from over 75% recycled content. All Clopay doors are made in the U.S., minimizing shipping, damage and handling.

Visit our website for more details on Clopay's green practices. clopaydoor.com/green